

THE EFFECT OF CACTUS POWDER ON THE REMOVAL OF DISSOLVED CALCIUM AND MAGNESIUM FROM HARD WATER: AN INVESTIGATION.

NWOBI OBI SOMTOCHUKWU

Obi.nwobi@unn.edu.ng
Institute of Maritime Studies, University of Nigeria, Nsukka.

ABSTRACT

Water that contains high amount of Mg and Ca metal is hard water. The present of these metal ions in water prevent the water from lather formation with soap. This leads the consumption of large amount of soaps which cause loss of economy. In light these facing in problem; this study is conducted to investigate the capability of cactus powder to remove Mg and Ca metal from hard water using FAAS. As the result revealed that the Concentration of both Mg and Ca metal are decreased as the dose of cactus powder increased. The Concentration of Mg was 5.965ppm in the absent of cactus powder, but it is 6.700ppm at 0.5g, 2.967ppm at 1.5g, 1.833ppm at 2.5g, 2.200ppm at 3.5g and 1.900ppm at 4.5g of cactus powder. In parallel way, the Concentration of Ca was 4.967ppm in the absent of cactus powder, but it decreased as 3.067ppm at 0.5g, 1.667ppm at 1.5g, 0.933ppm at 2.5g, 0.967ppm at 3.5g and 1.033ppm at 4.5g with cactus powder. The percentage removal of both Mg and Ca metal from hard water increased as the dose of cactus powder increased. The percentage removal efficiency of cactus powder increased from 0.00% to 68.2% for Mg metal, and from 0.00% to 79.2% for Ca metal as the dose of cactus powder increased from 0.0g to 4.5g, respectively.

The percentage removal of Ca metal increased with contact the period of time as 27.89% at 1hr, 38.69% at 2hr, 53.27% at 3hr, 71.11% at 4hr and 71.53% at 5 hr. In the same way, the percentage removal of Mg metal increased with contact time as 16.00% at 1hr, 32.84% at 2hr, 48.00% at 3hr, 61.00% at 4hr and 57.00% at 5 hr. Thus, cactus powder has the capability to remove Ca and Mg metal ions from hard water due to the accessibility of its active sites. **KEYWORD**: Hard Water, Cactus Powder, Magnesium and Calcium Metal



International Journal of Research

h and Publications

INTRODUCTION

Background

Water that contains bicarbonates, chlorides and sulphates of calcium and magnesium metal is hard in nature [1]. Hardness of a given water is a measure of the total Concentration of Ca and Mg ions since dissolved calcium and magnesium are the two most common minerals that make the water "hard" [1, 2]. Hardness in water is not caused by a single substance but also by a variety of dissolved polyvalent metallic ions

Calcium and magnesium are the two principal metal ions that present in many sedimentary rocks such as limestone and chalk [1, 3]. They are also common essential mineral constituents of food [1]. As mentioned before, a minor contribution to the total hardness of water is also caused by polyvalent ions, such as aluminum, barium, iron, manganese and zinc [1]. Therefore, hardness of given water is caused by many cationic and anionic species.

Effect of Hard Water

Hardness in drinking water is defined as those minerals that dissolved in water having positive and negative electrical charges [2, 4, 5]. According to National Research Council (NRC) and World Health Organization (WHO) reports, hard water doesn't have health impact [2]. But, the amount of hardness minerals in given water affect the amount of soap and detergent that are necessary for cleaning [4]. When hard

such as aluminium(Al³⁺), barium (Ba²⁺), manganese (Mn²⁺), iron (Fe²⁺) and zinc (Zn²⁺) [1-3]. But these ions typically make up only a very small fraction of total hardness [2].

Sources of Hard Water

The nature of hardness or softness of water varies from place to place. This reflects the nature of the geological properties of the area where the water have been contacted in [3]. The principal natural sources of hardness in water are the dissolved polyvalent metallic ions from sedimentary rocks, seepage and runoff from soils [4].

440

water combined with soap, it gets a precipitate to form Ca and Mg salts [3, 5]. This prevents the formation lather with soap and it requires considerably amount of soap to produce lather [4, 6]. Hard water also produces a conspicuous deposit of precipitates such as insoluble metals, soaps or salts in containers, including "bathtub ring" [5].

Many people are facing in challenges in the area of laundering and dishwashing of bathing and personal grooming [6]. They loss much time and soaps to clean their cloths since soap used in hard water combines with the minerals to form sticky soap curd [4-6]. This causes graying of white fabric on cloth and the loss of brightness in colors due to incomplete soil removal during laundry work [5].

Bathing with soap in hard water causes a film of sticky soap curd on the skin which prevents soil and bacteria from being removed [3, 5]. This soap curd



interferes with the return of skin to normal condition, slightly acid in nature and may lead to irritation and itching of the skin [2]. Moreover, hard water causes soap curd on hair which makes the hair dull, lifeless and gray [1].

Besides, hard water also cause a film on glass shower doors, shower walls, bathtubs, sinks, faucets and dishes; which may be spotted when they dry [4,6]. Furthermore, hard water deposits build in thickness that acts as insulation; reducing the efficiency of heat transfer and conduction [3].

As described above "hard water" contains high amounts of dissolved calcium and magnesium ions [1-3]. The presence or absence of these hardness minerals in drinking water is not known to pretense a health risk to users, rather poor soap and detergent performance in laundry [1].

Magnesium (Mg): It presents as exchangeable magnesium ion as cation-exchange complex and as solution in a soluble Mg²⁺ ions [7]. Mg used as a cofactor of many enzymes involved in carbohydrate and fat metabolism, protein synthesis, photosynthesis, RNA and synthesis [4, 7]. It is an active component of several enzyme systems in thymine pyrophosphate, oxidative phosphorylation activation for phosphate-transferring enzymes like diphophospyridine, myokinase. nucleotide kinase and creatine kinase 7]. It activates pyruvic carboxylase and pyruvic acid oxidase in the citric acid cycle [7]. It also acts the main source of magnesium lactate which inhibits histidine decarboxylase and prevents the formation of histamine from the amino acid and histadine [7].

Excessive intakes of Mg lead to hypomagnesaemia while its deficiency enhances diabetes mellitus and gastrointestinal tract abnormalities [2, 35]. Drinking-water in which both magnesium and sulfate are present at high Concentration can have a laxative effect [3, 5, 7].

Besides, high amount of Mg in water prevent lather formation of water with soap. This leads the use of high amount of soap which causes loss of economy.

Calcium (Ca): Calcium is a divalent alkaline earth metal and the 5th most plentiful element in the earth's crust [7]. It occurs in plant tissues as free Ca2+ and as combined form such carboxylic. phosphorylic, phenolic hydroxyl groups, oxalates, carbonates and phosphates [25, 56]. It is essential to health in the osteoarticular system, in development and maintenance of the skeleton and cardio-muscular systems [2, 7]. It also used in blood coagulation, muscle contraction, nerve impulse transmission, in the conversion of prothrombin to thrombin and in milk clotting [7]. It is important to regulate blood pressure, kidney function and reduce blood cholesterol level [7].

A high calcium intake leads urinary formation, rickets stone and osteoporosis; it inhibits the intestinal absorption of iron, zinc and other essential minerals [3, 7]. When calcium is absorbed in excess of need, the excess is excreted by the kidney in healthy people who do not have renal impairment [7]. Calcium interacts with iron, zinc, magnesium and phosphorus within the intestine, thereby reducing the absorption of these minerals. Moreover, the present of high amount of Ca ion in water also causes hard water [5, 7]. This hard water consumes high



amount soap and detergent in bathing and laundering.

Currently, many methods have been adopted to treat hard water like reverse osmosis, ion exchange and others, but these methods costly and not available plentifully. Therefore this study is designed to investigate the capability of cactus powder to remove Ca and Mg metal from hard water using Flame Atomic Absorption Spectrometer (FAAS).

METHODOLOGY AND MATERIAL

Description of Study Area

The present study is conducted in Adigrat University, in northern region of Ethiopia. Adigrat is a city and separate woreda that found in Tigray Region of Ethiopia. It is located in the eastern zone around 900 km far from Addis Ababa which is capital city of Ethiopia longitude 14°16′N 39°27′E latitude 14°16'N coordinates and 39°27'E with an elevation of 2457 meters above sea level. Adigrat is endowed with cactus plant which is harvested once in a year. The largest pharmaceutical manufacturing plant in Ethiopia, 'Addis Pharmaceuticals Factory SC', is also located in Adigrat.

Equipment and Instruments

Atomic absorption spectroscopy (buck scientific, model 210VGP FAAS) equipped with deuterium arc back ground correctors and hollow cathode lamps with air-acetylene flame was used for the investigation of Ca and Mg metals from hard water.

Reagent and Chemical

Stock standard solutions containing 1000 ppm of the metals Ca and Mg were used for preparation of standards. Deionized water was used for rinsing of the glassware, sample bottles and for dilution of the sample solution.

Collection of Plant Samples: Mature healthy and fresh leaves of cactus were collected from side of Adigrat town. The collected leaves were washed with distilled water and the leaves were cut in to small pieces. The tip egged and their thick epidermis was removed. They were dried at 70-90°C in electric oven. The dried plant materials were ground into powder form using pestle and mortar.

Procedure

Four ppm of a known Concentration of Ca metal and six ppm of Mg were added into six 100mL round flasks. Different dosages of cactus (0.5, 1.5, 2.5, 3.5, 4.5 g) were added and were filled with deionised water up to the mark of the flask. The solution in flasks were homogenized and allowed to settle for a few time. The absorbance was using FAAS. The measured absorbance was compared in the present and in the absent of cactus

RESULT AND DISCUSION

Instrument Calibration

powder. The percentage removal (%) of Ca and Mg metals by cactus was calculated using the equations [8]:

1 i Cf x100

%removal Where, C_i and C_f are the Concentrations of the Ca and Mg metals in

 C_i the absent of cactus and in the present of cactus, respectively.

The percentage removal (%) of Ca and Mg metals at various contact time was also calculated using as: %removal C to Ct x100 Where, Cto and Ct are the Concentrations of the Ca and

 C_{t_o}

Mg metals at initial and final time, respectively.

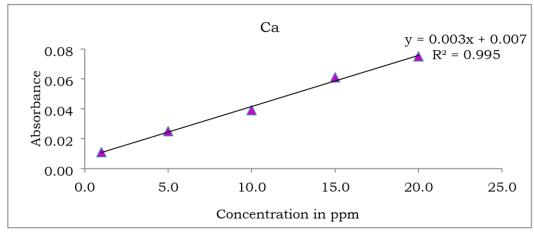
Statistical Analysis

After the results were obtained and recorded, the mean, standard deviation, regression and correlation factors, Concentration and others were performed using data analysis packages such as Microsoft Excel 2007 and originlab 8.1. Mahts type software uses to write mathematical All measurements were equations. done in triplicate and the results were reported as average values ± SD.

The calibration curves were plotted as a function of absorbance versus Concentration of the standard solution. In this study two calibration curves were plotted for Ca and Mg metal as shown in Fig.3.1







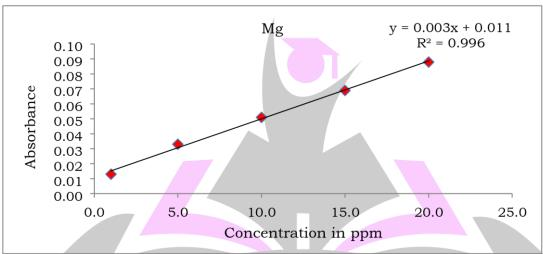


Fig.3.1.the calibration graphs of Ca and Mg metal standard solution

Effect of Cactus Dosage on Removal of Ca and Mg Metal from Hard Water

Hard water contains a high quantity of calcium and magnesium ions. These ions can form a precipitate with soap which is causing the buildup of soap scum [1]. This is due to the soap molecules are being precipitated by the Ca²⁺ and Mg²⁺ ions; there is less soap available to form lather [1]. This takes a considerable amount of soap to form lather which leads loss of economy and time. Besides, taking of a shower in hard water can be very frustrating and cause itching of skins [3, 5].

Additionally, hard water blocks boiler scale [2-4]. When hard water comes into contact with dissolved carbonates, a precipitate of insoluble calcium carbonate can form and build up on inside of water pipes which completely blocked the pipes [4]. By illumination the above impact of hard water, this study is focused to examine the hard water

removal efficiency of cactus powder using FAAS.

As shown in Fig3.2 and table1, the Concentration of Ca is decreased from 4.967 ppm to 1.033 ppm as the dose of cactus powder increased from 0.0g to 4.5g. The Concentration of Ca metal from hard water decreased significantly from 4.967 to 0.933 ppm as the dose of cactus powder increased from 0.0g to

2.5 g. But, the Concentration of Ca remains constant beyond 2.5g dose of cactus powder. This is due to the fact that the equilibration of the active sites of cactus powder and the trapped Ca metal. In similar way, the Concentration of Mg metal is decreased from 5.965 ppm to 1.90ppm as the dose of cactus powder increased from 0.0g to 4.5g. But the slight increment (almost constant) value of the Concentration of Mg metal above 2.5g of cactus powder is due to equilibration of the ambushed Mg metal in the active sites of cactus powder. This result reveals that, 2.5g powder of cactus powder is enough to bind the Mg metal ion from the given hard water.

Concentration The of Mg metal increased 5.965ppm to 6.700ppm when 0.5g of cactus powder is added. This might be due to the fact that, adding of a small amount of cactus dose (0.5g) isn't sufficient to bind the metal ion from a given hard water since the cactus powder is dissolved in the hard water and in turn contribute the increment of Mg metal. Therefore, optimize dose of cactus powder is too important to remove Ca and Mg metal from hard water.

Table3.1. Effects of cactus dose on removal of Ca (4ppm) and Mg (6ppm) metal from hard water

Cactus powder in gram	Concentration of Ca in ppm	Concentration of Mg in ppm
0.0	4.967 ± 0.005	5.965 ± 0.012
0.5	3.067 ± 0.013	6.700 ± 0.005
1.5	1.667 ± 0.030	2.967 ± 0.01
2.5	0.933 ± 0.001	1.833 ± 0.034
3.5	0.967 ± 0.011	2.200 ± 0.010
4.5	1.033 ± 0.023	1.900 ± 0.012

In general, the Concentration of both Mg and Ca metal are decreased as the dose of cactus is increased. The Concentration of Mg was 5.965ppm in the absent of cactus powder, but it is

 $6.700 ppm \ at \ 0.5g, \ 2.967 ppm \ at \ 1.5g, \ 1.833 ppm \ at \ 2.5g, \ 2.200 ppm \ at$

3.5g and 1.900ppm at 4.5g of cactus powder.

The slight increment and almost constant Concentration of Mg metal exceeding 2.5g cactus powder is due to the equilibration of Mg ion in the active sites of cactus powder. The other possible reason may be further addition of cactus powder beyond the optimum dose results re-dissociation of the trapped metal ions from the active sites of cactus powder.

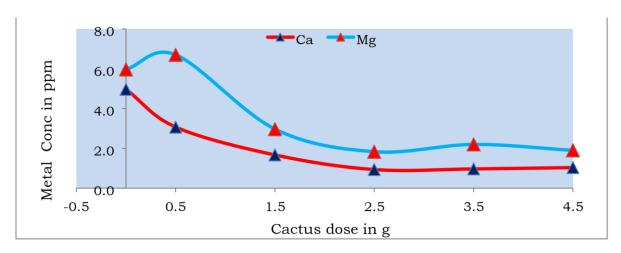


Fig.3.2.Effect of cactus dose on decrement of Ca and Mg metal from hard water at initial Concentration of 4ppm and 6ppm, respectively.

In parallel way, the Concentration of Ca was 4.967ppm in the absent of cactus powder, 3.067ppm at 0.5g, 1.667ppm at 1.5g, 0.933ppm at 2.5g, 0.967ppm at 3.5g and 1.033ppm at

4.5g of cactus powder (Fig. 3.2 and table3.1).

As it has been seen in Fig.3.3, the percentage removal of both Mg and Ca metal from hard water is increased as the dose of cactus powder increased. The hard water (Mg) removal capability of cactus powder is increased from 0.00% to 68.2% as the cactus powder increased from 0.0 g to 4.5 g. In the same way, the percentage removal of hard water (Ca) is increased from 0.00% to 79.2% as the dose of cactus powder increased from 0.0 g to 4.5 g. The slight decrement of percentage removal for both Ca and Mg metal beyond 2.5g cactus powder might be due to the fact that redissociation of the trapped metal ions from hard water. The other probable reason

may be the exhausting of the active site of cactus powder that will need to be regenerated

continuously. Thus, in high adsorbent dose, the adsorption capacity is reduced due to overlapping of adsorption sites on adsorbent surface [1, 5].

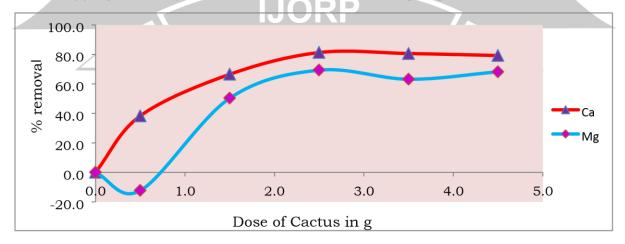


Fig.3.3.percentage removal capability of cactus powder Ca and Mg metal from hard water treatment

Effect of Contact Time on Removal of Ca and Mg by Cactus Powder from Hard Water

As it can be seen from Fig 3.4 and Table3.2, the removal capability of cactus powder for Ca and Mg metal ions are increased with contact time. The

percentage removal of Ca metal increased with contact time as 27.89% at 1hr, 38.69% at 2hr, 53.27% at 3hr, 71.11% at 4hr and 71.53% at 5 hr.

In the same way, the percentage removal of Mg metal increased with contact time as 16.00% at 1hr, 32.84% at 2hr, 48.00% at 3hr, 61.00% at 4hr

This might be due

to the redissociation of the trapped metal after end point of the adsorbed metal.

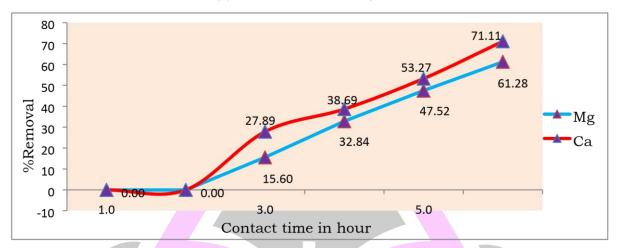


Fig.3.4 Effect of contact time on Ca and Mg ions removal using 2g cactus powder at initial 4 ppm of Ca and Mg at different time (hour).

effect of contact time on removal of Ca and Mg metal from hard water by cactus powder can be determined by phasing in different contact time. The

and 57.00% at 5 hr. As the result indicates that the percentage removal of Mg metal is decreased slightly beyond 4hr.

Table3.2. Effects of contact on removal of Ca (4ppm) and Mg (6ppm) metal from hard water

Time		1hr	2hr	3h	4hr	5hr
	Ca	27.89%	38.69%	53.27%	71.11%	71.53%
	M g	16.00%	32.84%	48.00%	61.00%	57.00%
%Removal						

In general, the percentage removal of Ca and Mg metal ions from hard water is increased with contact time. This is the reason why as the contact time increased there is formation of stable complexes between the Ca and Mg metal ions with the active site of the cactus powder (Fig3.4). Hence, the removal of Ca and Mg metal by cactus powder increased with the contact time (Fig.3.3 and Table3.2).

439

Cactus powder has the capability to remove metal ions (Ca and Mg) from hard water due to the accessibility of carboxyl, carbonyl and hydroxyl functional group as studied by various researchers *Balaria* and *Schiewer* (2008, 2009). Spectroscopic studies indicate the involvement of CO (carboxyl and carbonyl) and OH (hydroxyl) functional groups of the cactus powder leads in hydrogen bonding and donor-acceptor interactions between Ca and Mg metal ions to form coordinated compounds [9, 10]. Therefore, cactus powder has the capability to trap metal ions from hard water by it pore sites/ functional group (Fig.3.5).

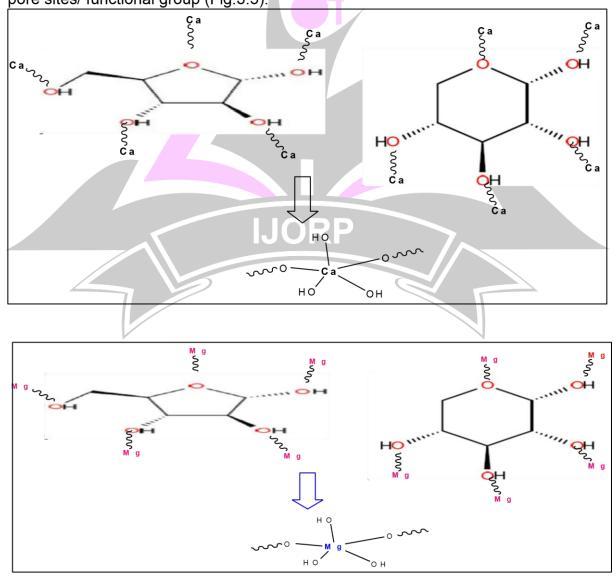


Fig.3.5. mechanist trapping of Ca and Mg metals by cactus powder

As shown Fig.3.5, cactus powder has ability to bind metal ions from hard water via it active sites. Hence, cactus is crucial in removing of metal ion from a given samples.

both Mg and Ca metals from hard water increased as the dose of cactus powder increased. The percentage removal of cactus powder increased from 0.00% to 68.2% for Mg and from 0.00% to 79.2% for Ca as the cactus powder increased from 0.0 g to 4.5 g, respectively. The percentage removal of Ca and Mg ions from hard water is increased with contact time. In general, cactus powder has the capability to remove metal ions such as Mg²⁺ and Ca²⁺ from hard water. This the removal ability of cactus powder increased with dose of cactus powder and contact time. Thus, this study invites the societies, researchers and people who work in launder to use cactus powder to relive the effect of hard water.

REFERENCES

Kumar, S.M.; Gupta, O.P.; Singh, D.K. and Prasad, A. S.(2014). Comparative PhysicoChemical Analysis of River Water and undergroundWater in Winter Season of Rewa City, MP, India. *Int. Res. J. Environ. Sci.*, **3**, 59-61.

Issa,J.and Babiker,O.A.(2013).

Determination of Some Inorganic
Constituents of Drinking Water in
Zalingei Town Central Darfur
State, Sudan. *J. Sci. Techno.*, **3**,
1208-1214.

CONCLUSION

As the result revealed that the Concentration of both Mg and Ca metal are decreased as the dose of cactus

increased. The percentage removal of

440

440

Manjare, S. A.; Vhanalakar, S. A. and Muley, D. V. (2010). Analysis of Water Quality Using PhysicoChemical Parameters Tamdalge Tank in Kolhapur District, Maharashtra. *Int. J. Adv. Biotechno. Res.*, **1**, 115-119.

Napacho, V. and Manyele, S. V. (2010). Quality assessment of drinking water in Temeke District (part II): Characterization of chemical parameters. *Afri. J. Environ. Sci. Techno.*, **4**, 775-789.

Gyamfi, E.T.; Ackah,M.; Anim, A. K.;
Hanson J. K.; Kpattah, L. and EntiBrown, S.(2012). Chemical
analysis of potable water samples
from selected suburbs of
Accra,Ghana. Proceedings of the
International Academy of Ecology
and Environmental Sciences,
2,118-127.

Zuthi, M. F. R.; Biswas, M. and Bahar, M. N. (2009). Assessment of supply water quality in the chittagong city of Bangladesh. *J. Engin. Appl. Sci.*, **4**, 73-80.

Derbe, T. and Yilma, B. (2015). Spectroscopic Investigation of Metal Level in Aloe Vera Plant, and the Soil Where the Aloe Vera Grows: Arba Minch, SouthernEthiopia. *ModernChemist ry.* **3**, 1-8.

Alfarra, S. R; Ali, E. N. and Yusoff, M. M. (2014). Removal of Heavy Metals



441

by Natural Adsorbent. *Int. J. Biosci.* **4**, 130-139.

Fox, I. D. (2011). Cactus MucilageAssisted Heavy Metal Separation: Design and Implementation. Graduate School Theses and Dissertations, University of South Florida.1-149.

Derbe, T.; Dargo, H. and Batu, W. (2015). Cactus Potential in Heavy Metal (Pb and Cd) Removal in Water Sample Collected from Rural Area around Adigrat Town. *Chemistry and Materials* Research, **7**, 84-92.

